

KEY STAGE 2 2006

READING

3-5

Page	Marks
5	
7	
9	
11	
13	
15	
Total	

Borderline check (whole subject)

Reading Answer Booklet Heart Beat



First Name

Last Name

School

Instructions

Questions and Answers

In this booklet, there are different types of question for you to answer in different ways. The space for your answer shows you what type of writing is needed.

short answers

Some questions are followed by a short line or box.

This shows that you need only write a word or phrase in your answer.

several line answers

Some questions are followed by a few lines.

This gives you space to write more words or a sentence or two.

longer answers

Some questions are followed by a large box.

This shows that a longer, more detailed answer is needed to explain your opinion. You can write in full sentences if you want to.

other answers

For some questions you need do no writing at all and you should tick, draw lines to, or put a ring around your answer. Read the instructions carefully so that you know how to answer the question.

Marks

The number under each box at the side of the page tells you the maximum number of marks for each question.

Please wait until you are told to start work on page 4. You should work through the booklet until you are asked to stop, referring to your reading booklet when you need to. When a question includes a page reference, you should refer to the text on that page to help you with your answer.

You will have 45 minutes for this test.

These questions are about Evelyn Glennie – a short biography (pages 4 and 5).

1.	Whi	ch of thes	e instruments did Evelyn learn as a child?	
	Rin	g one .		
		flute	recorder guitar violin	1 mark
2.			ws the dates of some important events Fill in the three gaps.	
		Date	Event	
		1965		
		1977	Went to secondary school	
			Went to the Royal Academy of Music	
		1984	Completed studies	
			Won Young Musician of the Year	2 2 marks
				2 marks
3.		pages 4 a do two thir	nd 5, it says that Evelyn was the first person	_ 3
	Fin	d one of th	nem:	1 mark

4.		e writer of pages 4 and 5 used descriptions the shape that the shape that we writer of pages 4 and 5 used describe Evelyn.		
	a)	Find and copy two other words or phrases showing that Evelyn had a special gift.		
		• unusually gifted		
		•		4a
				2 marks
	b)	What is the effect of using these descriptions?	Tick one .	
		to give the idea that Evelyn was very lucky		
		to show how talented Evelyn was		
		to describe Evelyn's difficulties		4b
		to reveal Evelyn's opinion		1 mark
5.	Wh	at is the purpose of the list on page 5?	Tick one.	
		to explain the information on pages 4 and 5		
		to repeat the main events in Evelyn's life		
		to introduce the information on pages 6 and 7		5
		to summarise Evelyn's achievements		1 mark

Total

8 marks

please turn over


These questions are about *Evelyn Glennie – autobiography* (pages 6 and 7).

2 marks

7. The percussion room made a big impression on Evelyn the first time she saw it.

What do you think her thoughts were as she looked around?

Write her thoughts in this bubble.




8.	When Evelyn lifted the sticks, she played with no stiffness or awkwardness.	
	What did this show?	
		_ 8
		1 mark
9.	When Evelyn performs she often takes off her shoes.	
	Why?	
		_
		_ 9
		1 mark
10.	What do you think Evelyn meant by	
	a seed growing in your heart?	
		_
		_ 10
		1 mark
11.	Evelyn's autobiography is called <i>Good Vibrations</i> .	
	Why is this a good title for her book?	
		- 11
		_ 2 marks
		- Total

7

12. Each of the paragraphs on pages 6 and 7 tells us different things about Evelyn's life.

Label each arrow with the correct letter.

- A paragraph explaining how Evelyn can sense music
- **B** paragraph telling you how Evelyn discovered her talent for percussion
- C paragraph explaining how emotions play a part in music



12 1 mark

13. Why do you think many people admire Evelyn Glennie?

	,
_	

13

3 marks

14
2 marks
Vorld
Vorld
151 mark
15
15

9

please turn over

8 marks

17. a) Complete the table using the information on pages 8 and 9. Some of the information has been filled in for you.

	How drum is played	Sound of drum	Uses of drum
kalangu	press strings		
steel drum			for entertainment
ghatam		a variety of tones	

17a
3 marks

b) This table has no heading in the first column.

What would be a good heading for that column?

17b

1 mark

18. Draw lines to match the boxes to show how different cymbals are played.

ride cymbals

hi-hat

tap rhythmically

play with single hard strokes

clash together with pedal

18

1 mark

19.	Which instruments make	up a typical drum kit o	on page 9? Tick four .
	large oil drum	to	om-toms
	cymbals	ba	ass drum
	snare drum		pans 2 marks
	large clay pot		2 IIIdins
20.	Which of the drums below kalangu Explain why you have chusing information from page 1.	ghatam osen this drum,	
			1 mark
21.	What is the main purpose	e of the text on pages	8 and 9? Tick one .
	to give information about	four new types of drun	n
	to show the vari	ety of drums worldwide	е
	to demonstrate	how easy drumming is	S
	to persua	de you to try drummin	

please turn over

9 marks

Total

These questions are about *Could You be a Drummer?* (pages 10 and 11).

22.	Th	his text has been written for a certain type of reader. Who?	
		Tick one .	
		young people	
		parents of teenagers	
		experienced drummers	
		nursery children	22
			1 mark
23.	a)	In the box below, underline two words that Peter uses to show that <i>Drumming is great fun</i> .	
	Г		\neg
		You sit at the back of the orchestra, surrounded by exciting kit, having a fantastic time bashing everything in sight. But it isn't	00-
		all that easy. You have to hit the right drum at the right time and at the right loudness.	1 mark
	b)	Apart from Peter, which of the other speakers	23b
	D)	on these pages also emphasises the enjoyment of playing music?	
		the enjoyment of playing masic:	1 mark
	c)	• • • • • • • • • • • • • • • • • • • •	
		of this speaker.	
			23c
			1 mark

24.	Jez Kamal says that Drumming is not for any	one who likes a quiet life.	
	What does he mean by this	•	
			_ 24
			2 marks
25.	In Lara's comments, the www.	ord 'NOW' is in capital letters.	
			25
			2 marks
26.	Each of the people on pag different abilities needed for	es 10 and 11 talks about or playing their instruments.	
	Draw lines to match each	person to the abilities they talk about.	
	Peter Hunter	enjoyment of loud noise	
	Pinto Wells	sense of timing and rhythm	
	Jez Kamal	strength	26
	Lara Brook	agility / being lively / quick	1 mark

13

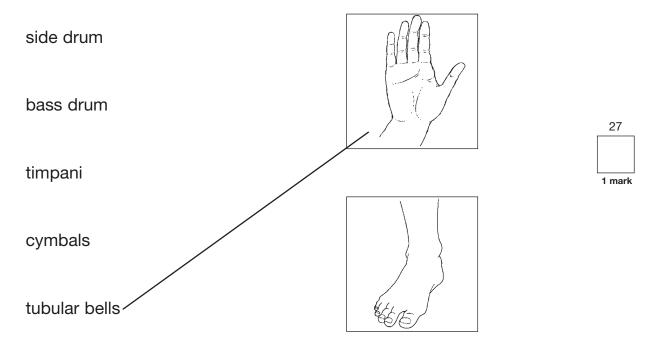
9 marks

please turn over

27. Lara describes what she has to do when she is playing.

Draw lines to match each instrument to the pictures to show whether Lara uses her hands or feet.

One has been done for you. Draw four more lines.



28.	a)	Lara plays a great many instruments.	
-----	----	--------------------------------------	--

How many instruments does she mention?



b) **Find** and **copy** the phrase that makes it clear that Lara sometimes finds her task difficult to do.

28b

These questions are about the whole booklet.

Each of the texts in this boo but in different ways.	oklet looks at the subject of drumming,
·	neone to take up drumming?
3 1	Tick one .
Evelyn Glennie	
Drumming Around the World	
Could You be a Drummer? [•
Explain why it might inspire	someone.
	it of three of the texts you have read.
Sentences have been left ou	
	•
	entence to the text you think it came from.
	entence to the text you think it came from.
	You need strong but nimble
Draw lines to match each se	entence to the text you think it came from. You need strong but nimble
Draw lines to match each se Evelyn Glennie – autobiograph	You need strong but nimble fingers.
Draw lines to match each se	You need strong but nimble fingers. Fortunately, nothing in life bothers me too much. I always
Draw lines to match each se Evelyn Glennie – autobiograph	You need strong but nimble fingers. Fortunately, nothing in life
Draw lines to match each se Evelyn Glennie – autobiograph	You need strong but nimble fingers. Fortunately, nothing in life bothers me too much. I always think things will work out
Draw lines to match each se Evelyn Glennie – autobiograph Drumming Around the World	You need strong but nimble fingers. Fortunately, nothing in life bothers me too much. I always think things will work out

7 marks

© Qualifications and Curriculum Authority 2006

QCA, 83 Piccadilly, London W1J 8QA

Order refs:

QCA/06/1903 (pupil pack) QCA/06/1900 (mark schemes pack)